REZCO

REZCO MANAGED PLUS FUND | CLASS A

MINIMUM DISCLOSURE DOCUMENT As of 3/31/2022

GENERAL FUND INFORMATION

Fund Inception Date	8/2/2010
Class Inception Date	8/2/2010
Sector / Peer Group	(ASISA) South African MA High Equity
Risk Rating	Moderate-Aggressive
Fund Size	R 797,075,025
Price (NAV per unit)	R 21.74
ISIN	ZAE000147682
JSE Code	REPF
Initial Fee*	0.00%
Management Fee*	1.25%
Total Expense Ratio (TER)*	2.21%
Total Investment Charge (TIC)*	2.57%
Performance Fee Benchmark	(ASISA) South Africa MA High Equity
Regulation 28 Compliant	Yes

INVESTMENT APPROACH

Our investment style is that of Growth at the Right Price (GARP). Our stock selection strategy focuses on companies with strong earnings growth, sustainable revenue streams and low borrowings, at reasonable price levels. By identifying companies that combine these features, we are able to achieve a secure balance between risk and growth. This meticulous, concentrated share selection process enables the Fund to be less correlated to the overall market.

THE FUND IS SUITABLE FOR INVESTORS WHO

- want to preserve the purchasing power of their capital over the long term
- look to achieve long-term capital growth
- seek exposure to the earnings potential of equities, while taking advantage of the Fund's multi-asset mandate

FUND DESCRIPTION & OBJECTIVE

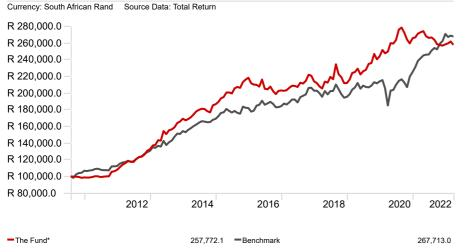
The Fund's primary objective is to create long-term wealth for investors, while at the same time to reduce the amount of risk. This is to be achieved within the constraints governing portfolios that can be included in retirement vehicles. The equity weighting in the Fund may not exceed 75%, while exposure to foreign assets is limited to 45%. The Fund invests in a combination of investment securities, such as: shares, listed property, commodities, bonds and money market instruments.

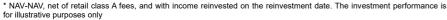
The Fund's benchmark is the weighted average of the ASISA Multi-Asset High Equity category.

The Fund aims to achieve returns well in excess of inflation, measured over 3 - 5 year periods (CPI + 7%). The Manager does not make any guarantees concerning the capital or return of the Fund.

* See "Fee Breakdown"

CUMULATIVE VALUE OF R100'000 INVESTED AT INCEPTION







ROB SPANJAARD B.COM, CTA CHIEF INVESTMENT OFFICER & PORTFOLIO MANAGER * For more information, please visit our website at: www.rezco.co.za.

*FEE BREAKDOWN

Management Fee	1.11%
Performance Fee	0.64%
Other Costs	0.46%
Total Expense Ratio (TER)*	2.21%
Transaction Costs	0.36%
Total Investment Charge (TIC)*	2.57%



SIMON SYLVESTER B.BUS (HONS), CFA, CIPM

HEAD OF RESEARCH & CO-PORTFOLIO MANAGER

REZCO

ANNUALISED PERFORMANCE

Data Point: Return	Currenc	cy: South Africa	an Rand So	ource Data: Total	Return
0/ 1	Veer	2 Vaara	E Vooro	10 Vooro	Since

%	1 Year	3 Years	5 Years	10 Years	Inception
The Fund*	-5.6	4.6	4.5	8.3	8.5
Benchmark	10.7	9.0	7.2	8.6	8.8

* Returns are net of class A fees, and with income reinvested

CALENDAR YEAR PERFORMANCE

%	Return	Best Month	Worst Month
YTD	-0.2	0.9	-1.6
2021	-2.7	1.6	-2.3
2020	8.8	4.7	-3.1
2019	15.2	4.7	-3.0
2018	-1.0	8.3	-5.1

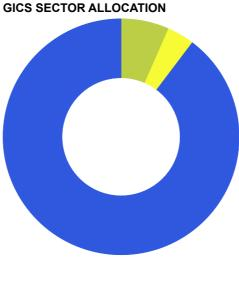
MONTHLY RETURNS

Curren	icy: So	uth Afi	rican F	Rand	Sourc	e Data	a: Tota	l, Mon	thly R	eturn			
%	Jan	Feb	Mar	Apr	May	Jun	Jul	Aug	Sep	Oct	Nov	Dec	YTD
2022	0.5	0.9	-1.6										-0.2
2021	0.4	1.6	0.6	0.5	-2.3	-0.7	0.2	-1.0	-2.0	-0.3	-0.3	0.6	-2.7
2020	3.1	-1.6	0.8	4.1	-0.2	1.7	4.7	0.9	-2.2	-3.1	-1.7	2.4	8.8
2019	2.0	3.6	0.5	1.8	-3.0	1.7	0.8	3.1	0.4	4.7	-2.6	1.5	15.2

RISK MEASURES

Currency: South African Rand Source Data: Total, Monthly Return

	Std Dev	Sortino Ratio	Sharpe Ratio	Max Drawdown
The Fund	7.5	0.5	0.3	-9.7%
FTSE/JSE All Share Index	13.1	0.9	0.5	-21.7%



Materials 6.6 Commodities 3.7 Non-Equity 89.7 Total 100.0

* Listed Property is classified under Financials

INCOME DISTRIBUTIONS

	Rands per Unit	
2021-09	0.32513	

* Distributions are declared annually for the 12 month period ending August

REZCO MANAGED PLUS FUND | CLASS A

MINIMUM DISCLOSURE DOCUMENT As of 3/31/2022

ASSET ALLOCATION

	South African	Foreign	Total
Equity*	1.1	5.5	6.6
Listed Property	0.0	0.0	0.0
Commodities	3.7	0.0	3.7
Total Return Swap*	0.0	0.1	0.1
Bonds	2.1	11.8	13.9
Money Market	63.7	12.1	75.8
Total	70.6	29.4	100.0

The asset allocation table, GICS sector allocation chart and top shareholdings list include holdings of the Rezco Global Flexible Fund on a look-through basis, into which the Fund invests between 17% - 20%. There is no duplication of fees by the Manager. For more information, please visit: www.rezco.co.za

*Global Equity Exposure and Total Return Swap

	Total
Long Equity	4.9
Short Equity	-4.7

* For more information, please contact Rezco Asset Management.

TOP 10 SHAREHOLDINGS

Portfolio Date: 3/31/2022

	% of Fund
Largo Inc	2.5
SA Government R2032 8.25% 2032-03-31	2.1
NewGold ETF	1.9
NewGold Palladium ETF	1.6
US T-Bill 2.250% 2022-04-15	1.3
Mondi PLC	1.1
United States Treasury Notes 1.750% 06/30/2022 USD PV	1.1
United States Treasury Notes 1.875% 05/31/2022 USD PV	1.1
Woodside Petroleum Ltd	1.0
South32 Ltd	1.0

REZCO

REZCO MANAGED PLUS FUND | CLASS A

MINIMUM DISCLOSURE DOCUMENT As of 3/31/2022

IMPORTANT INFORMATION

REZCO COLLECTIVE INVESTMENTS | MANAGEMENT COMPANY

Rezco Collective Investments Ltd (the "Management Company") is an authorised management A schedule of fees, charges and maximum commissions is available on request from the company in terms of the Collective Investment Schemes Control Act. The trustee/custodian of the Manager. Fund is RMB Custody and Trustee Services | First Floor, 3 First Place, Bank City, Cnr Simmonds and Jeppe Streets, Johannesburg, 2001 | 087 736 1732 | www.rmb.co.za. Rezco is a member of Rezco has never charged initial fees. the Association of Savings and Investments South Africa (ASISA).

GENERAL DISCLAIMER

Unit trusts are medium to long term investments. The value of units may go up as well as down, and past performance is not necessarily a guide to the future. General information about the Manager and its products and services is provided by the Manager. Actual annual figures are available to the investor on request. No guarantees about the suitability or potential value of any information or particular investment source are given by the Manager. The information in this document does not constitute any form of advice. Nothing contained in the content of our fact sheet constitutes a solicitation, recommendation, endorsement or offer by Rezco, but shall merely be deemed to be an invitation to do business. A registered financial advisor should be consulted prior to taking any investment decision. In order to obtain additional information, you may visit our website at www.rezco.co.za or contact us on 086 173 9468.

UNIT PRICES & RELATED INFORMATION

Unit trusts are traded at ruling prices and may engage in borrowing. Unit trusts are not normally taxed as traders but this cannot be guaranteed. Performance is calculated for the Fund: however. individual investor performance may differ as a result of initial fees (which we do not and have never charged), the actual investment date, the date of reinvestment and dividend withholdings tax. The Fund is valued each day at 15h00 and the cut-off time for submission of transactions is at 14h00. Prices are calculated and published on each business day in the prescribed manner, as well as on our website. Prices will also be made available on request.

FUND SPECIFIC RISKS

Unit trusts are not guaranteed investments. There are risks that are attached to investing, especially if an investor does not take into consideration the recommended time period to remain invested.

Particular risks that an investor may be exposed to as a result of the foreign component of the Fund include: liquidity, macro-economic, political, foreign exchange, tax, settlement and potential limitations on availability of market information.

FEES

Introduced to enhance transparency for investors, the Total Expense Ratio (TER) is a standardised method of displaying charges against a portfolio. TER is calculated by taking into account particular expenses incurred by a fund as a percentage of the fund's net asset value (NAV). These expenses include the management fee that a manager charges, performance fees (if any) and other costs (e.g. fund's bank charges, audit fees, custodian and trustee fees). A higher TER does not necessarily imply a poor return, nor does a low TER imply a high return.

The Total Investor Charge (TIC) is the sum of the TER and transaction costs. Transaction costs are the costs incurred in trading (buying or selling) the underlying assets of a fund.

Therefore:

TER = Management Fee + Performance Fee (if any) + Other Costs (incl. VAT) TIC = TER + Transaction Costs (incl. VAT)

Performance fee of 0.125% for every 1% out-performance against the Weighted Average of the ASISA MA High Equity category as calculated by Plexus up to a maximum of 1.25% (ex VAT), calculated on a rolling 1 year basis. Performance fee is zero with negative returns.

- GLOSSARY
 - Annualised performance: the average return per year over the period.
 - Maximum drawdown: the largest peak to trough decline during a specific period.
 - Sortino ratio: measures the risk-adjusted return by taking the excess return over the risk-free rate divided by the downside deviation. It measures the "bad" volatility. A large Sortino ratio indicates there is a low probability of a large loss.
 - Volatility: the amount by which the performance fluctuates over a given period.
 - Risk profile: a measure of the volatility of the fund. A "low" rating indicates less volatility (lower end of the risk scale) with potentially lower returns (rewards). A "high" rating indicates more volatility (the upper end of the risk scale) with potentially higher returns (rewards).